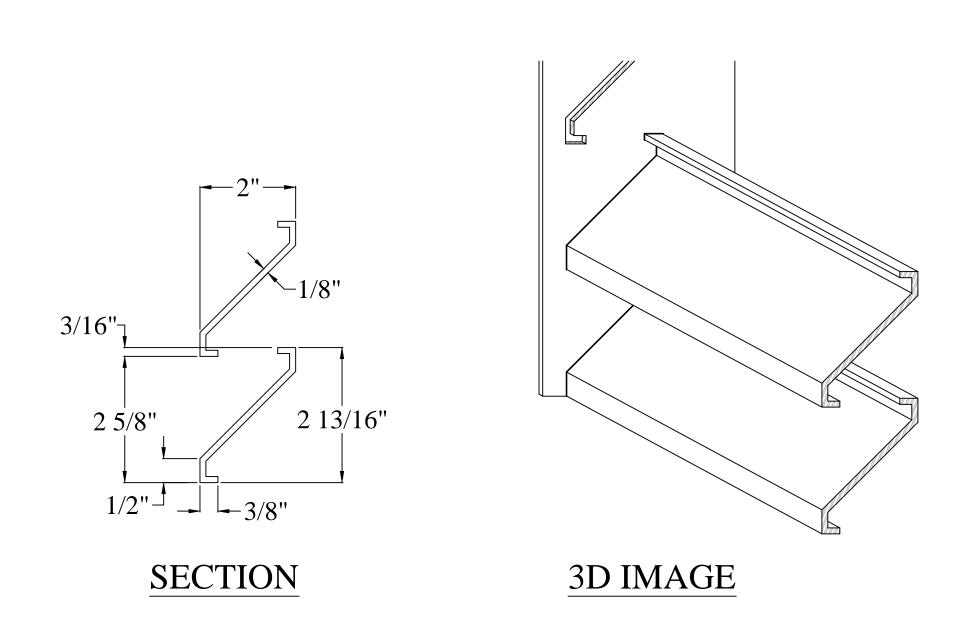
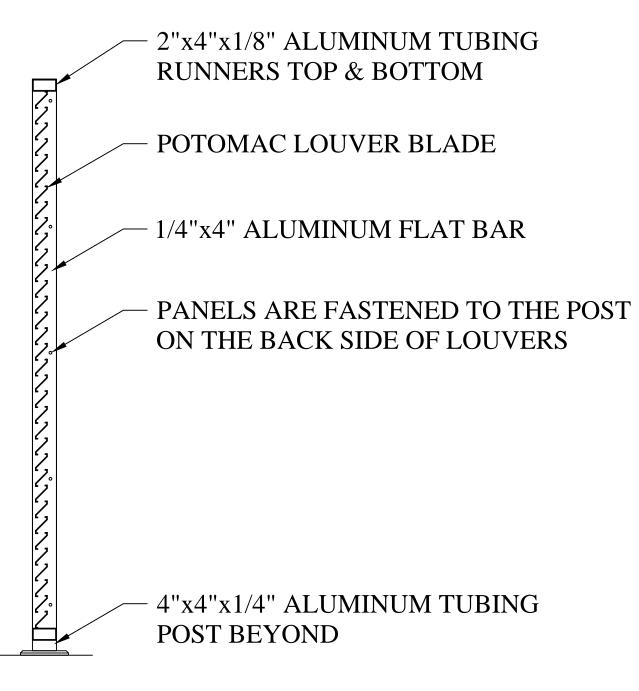
NOTE: THE POTOMAC LOUVER BLADE IS A PROPRIETARY DESIGN BY HERCULES.



POTOMAC LOUVER BLADE DETAIL

6"=1'-0"



SECTION A-A

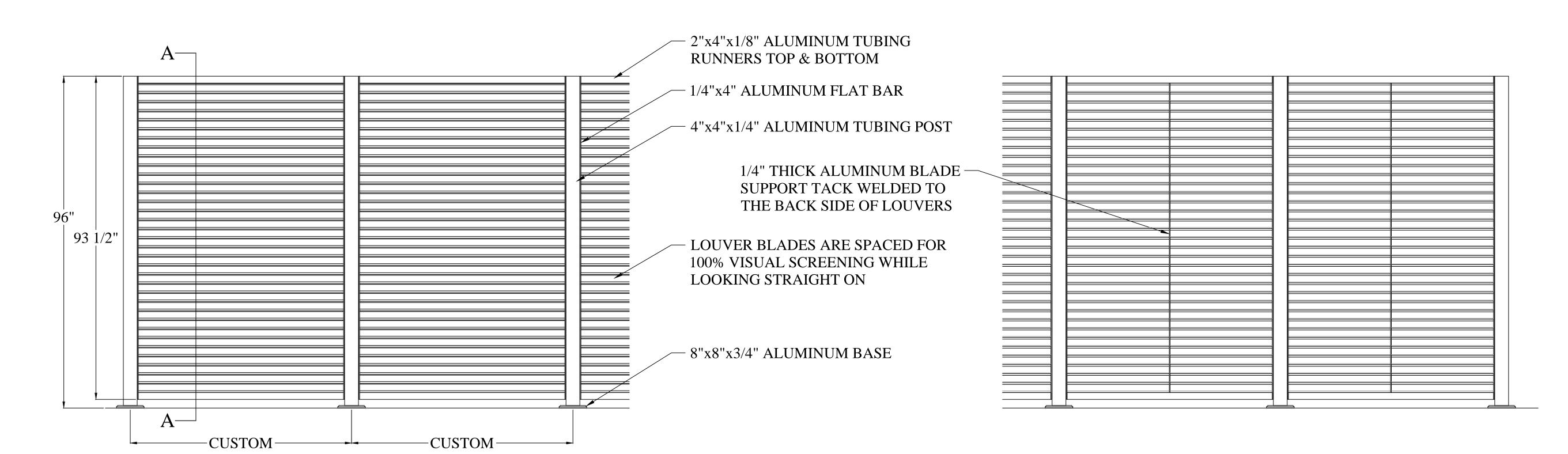
3/4"=1'-0"

NOTES:

MEASUREMENTS ARE SITE VERIFIED PRIOR TO PRODUCING BUILD DRAWINGS FOR FABRICATION.

LOUVERED SYSTEM RECEIVES A POWDER COATED FINISH AFTER FABRICATION CHOSEN FROM OUR STANDARD RAL COLORS.

PANELS ARE MECHANICALLY FASTENED TO THE POSTS WITH STAINLESS STEEL #14x1 1/4" SELF-TAPPING SCREWS.



EXTERIOR ELEVATION

INTERIOR ELEVATION

DOUBLE GATE ELEVATION

3/4"=1'-0"

8' HEIGHT SHOWN (CUSTOM HEIGHTS AVAILABLE)

POTOMAC LOUVER

PANEL DETAILS

Revisions

HERCULES CUSTOM IRON, LLC AN AFFILIATE OF HERCULES FENCE 36 W. PENNSYLVANIA AVENUE WALKERSVILLE, MD 21793 1-800-331-2590

Date: <u>7-8-2015</u>

SHEET NO.

Scale: 3/4"=1'-0"

