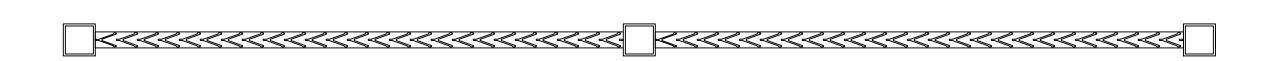
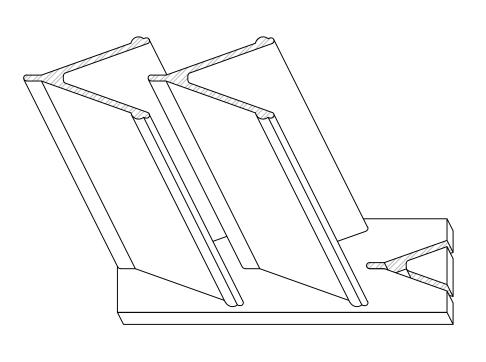
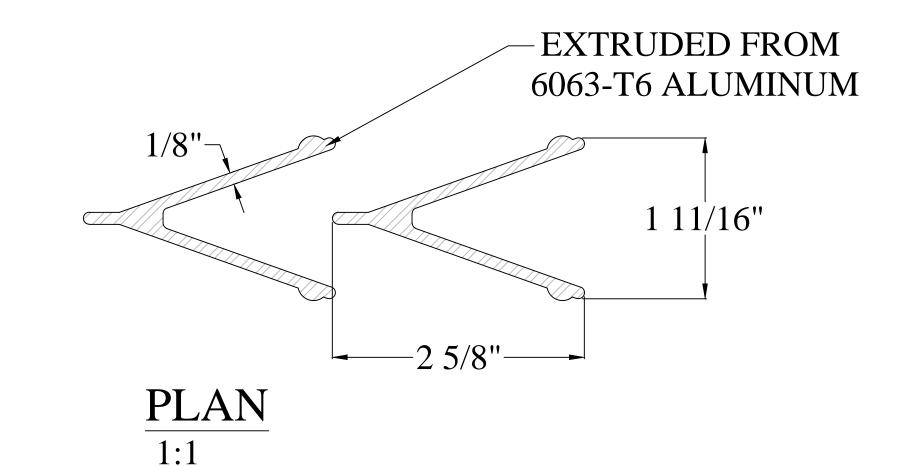
NOTE: THE CHESAPEAKE LOUVER BLADE IS A PROPRIETARY DESIGN BY HERCULES.





3D IMAGE 6"=1'-0"

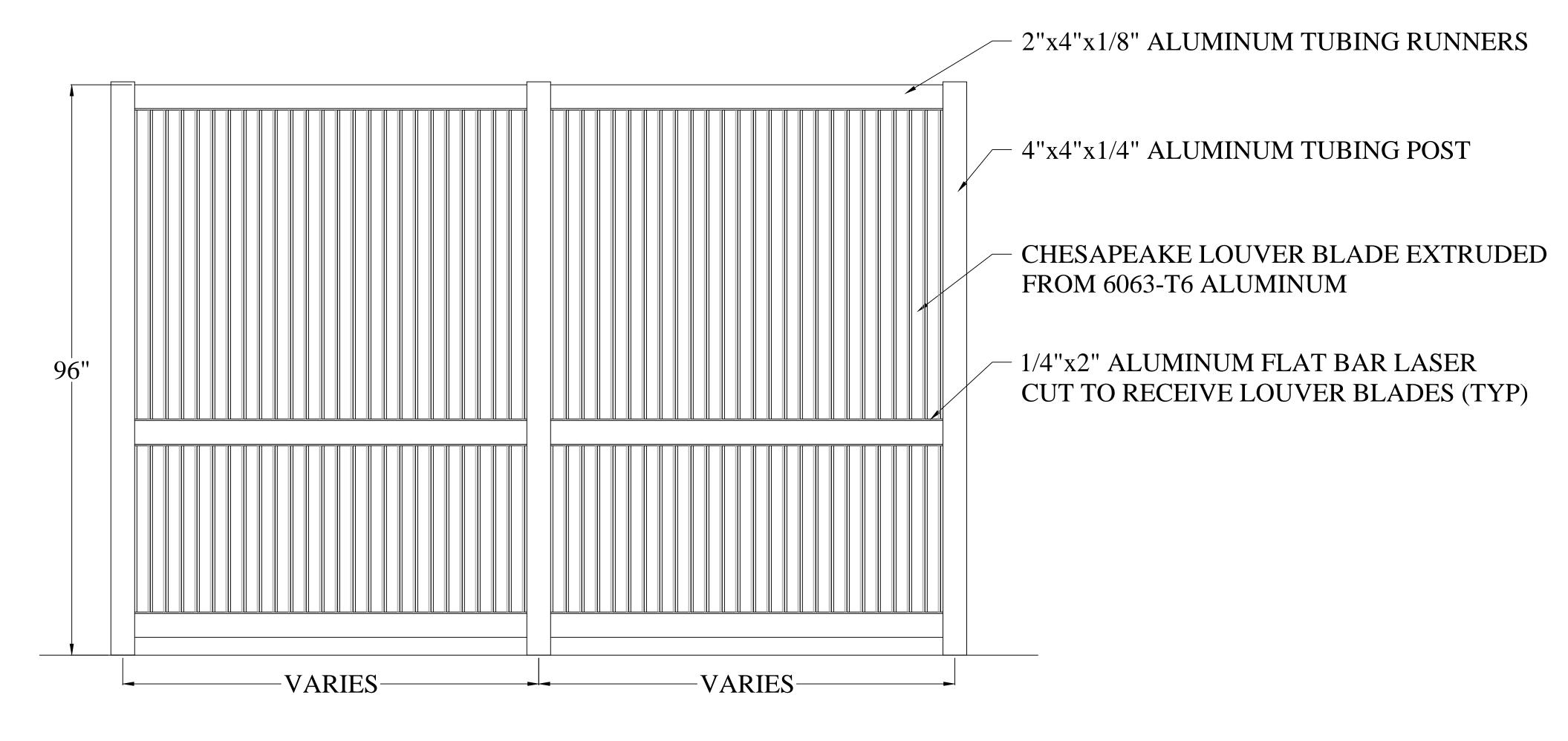


CHESAPEAKE FENCE PLAN

1"=1'-0"

CHESAPEAKE LOUVER BLADE

(100% VISUAL SCREEN)



NOTES:

MEASUREMENTS ARE SITE VERIFIED PRIOR TO PRODUCING BUILD DRAWINGS FOR FABRICATION.

LOUVERED SYSTEM RECEIVES A POWDER COATED FINISH AFTER FABRICATION CHOSEN FROM OUR STANDARD RAL COLORS.

CHESAPEAKE FENCE ELEVATION

1"=1'-0"

CHESAPEAKE LOUVER
FENCE COMPONENT DETAILS

Revisions			

HERCULES CUSTOM IRON, LLC AN AFFILIATE OF HERCULES FENCE 36 W. PENNSYLVANIA AVENUE WALKERSVILLE, MD 21793 1-800-331-2590

Drawn by: <u>D.L.M.</u>

Date: <u>7-16-2015</u>

Scale: <u>AS SHOWN</u>

SHEET NO.



